

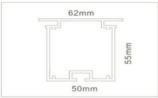


FRONT



BACK







### PRODUCT DESCRIPTION

Modco Modular Exhibits Modco 3 - 10x10 is a three-dimensional 10' x 10' pre-designed exhibit booth. Stylish and lively, Modco Modular Exhibits Modular 5 is built using tool-free perforated modular aluminum frames. Multiple size frames connect using simple toolless pin connectors. Use shelves to showcase your products. Customize double-sided stretch fabric SEG graphics for the entire exhibit. Perforations are completely covered for a flawless finish.

| DISPLAY DIMENSIONS | 117.375"W x 96.25"H x 17"D  |
|--------------------|-----------------------------|
| DISFLAT DIMENSIONS | 117.575 W X 50.25 11 X 17 D |

| GRAPHIC SIZES | PANEL | SIZE                 | QTY |
|---------------|-------|----------------------|-----|
|               | А     | 13.125" W x 79.125"H | 4   |
|               | В     | 40.125" W x 96.25"H  | 6   |
|               |       | TOTAL PRINTS         | 10  |

#### **GRAPHIC MATERIAL**

Dye Sub Fabric

#### **GRAPHIC FINISHING**

Silicone beading is sewn around the perimeter of the fabric graphic. Silicone beading is hidden from view once installed.

#### **DISPLAY CONSTRUCTION**

Aluminum frame and components


| SHIPPING WEIGHTS & DIMENSIONS (FREIGHT ONLY) |                                     |  |
|--|-------------------------------------|--|
| Shipping Weight                              | 875 lbs (frame & graphics in crate) |  |
| Shipping Dimensions                          | 103"L x 44"W x 58"H (in crate)      |  |
| GRAPHIC TURN AROUND TIME                     |                                     |  |
| 5 business days after proof approval         |                                     |  |
| AVAILABILI                                   | ITY CA only                         |  |
|  |                                     |  |



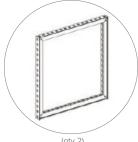
FRAME ONLY



# PARTS LIST



(qty 3) MOD-FRM-992x2418

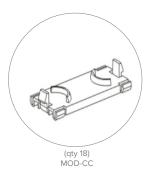


(qty 2) MOD-FRM-310x1984



(qty 4) MOD-SM90D-CON



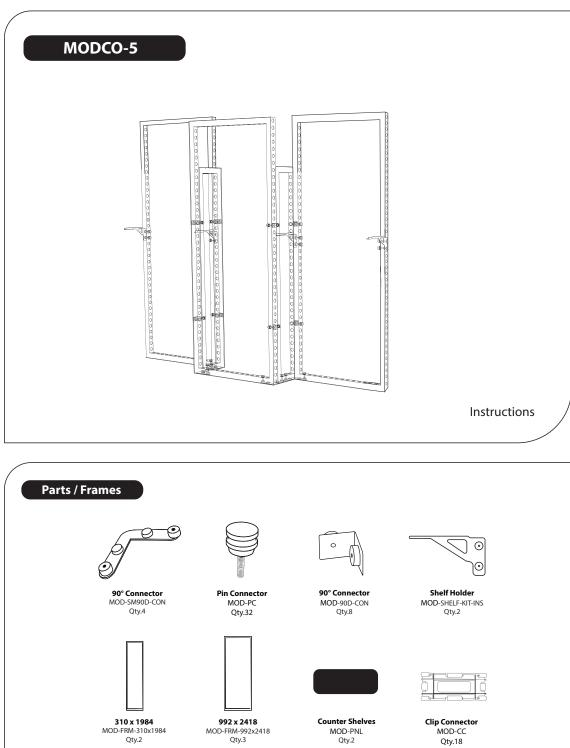








## SET UP INSTRUCTIONS



17" Cover Profile

MOD-CP-3100

Qty.2

78" Cover Profile

MOD-CP-3100

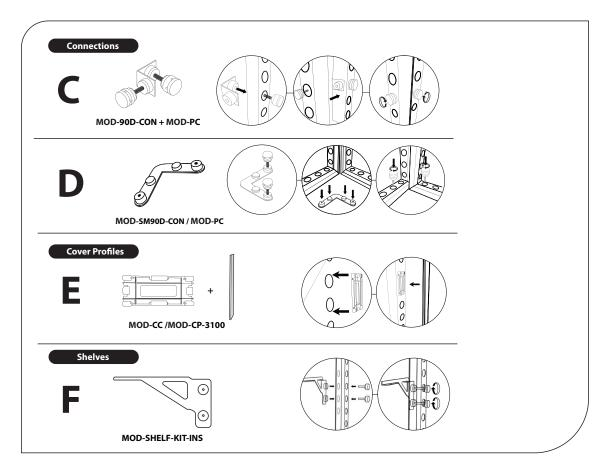
Qty.2

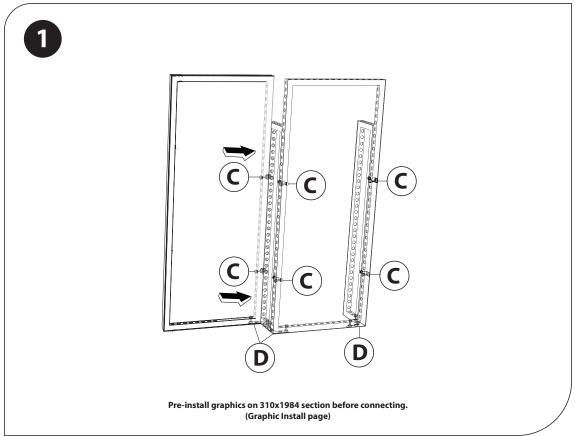
95" Cover Profile

MOD-CP-3100

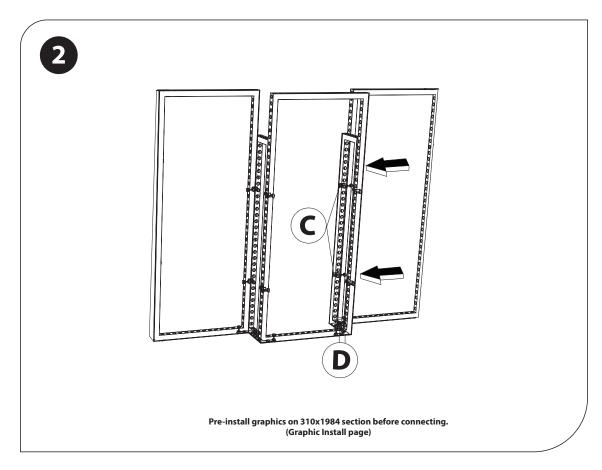
Qty.4

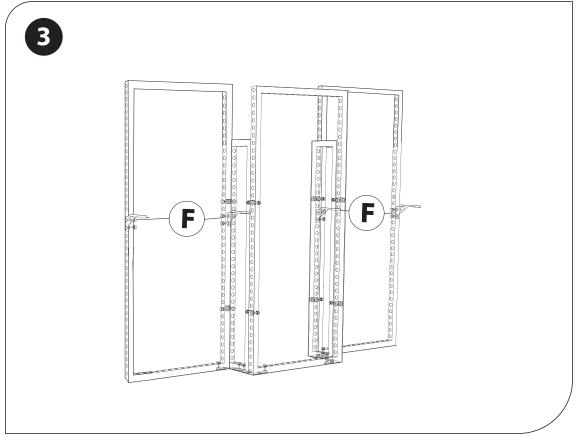




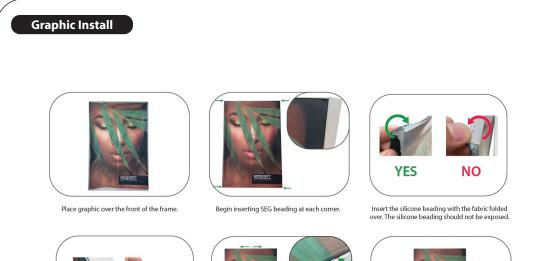














Using your fingers, push both fabric and silicone beading completely into the extrusions channel.



Continue to push in the remaining silicone beading on each side.



Check the perimeter of the frame for any excess beading that hasn't been pushed in. Graphic should be taut.